


SLABS 120X120

Description: Slab Texture: Flat, Riven, Mondrian

PATTERN OVERVIEW

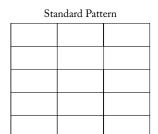


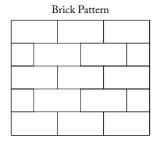
Specification Per Pallet	Imperial	Metric
Cubing	92.96 ft²	8.64m ²
Approx.Weight	3695.30 lbs	1676.16kg
Number of Row	6	
Coverage of Row	15.49 ft ²	1.44m ²


For an authentic look, each color option is composed of a variety of darker & lighter tones. Natural ingredients such as finely graded sand are present within the recipe to allow for a range in tones, veining and textures from one stone to another.

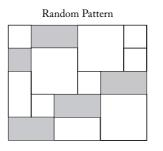
H	Unit Dimension	mm	
L			
	Height	80	
	Width	1200	
	Length	1200	

JOINT WIDTH: VARIABLE % OF SURFACE OPENING: Variable









Patterns are for design inspiration only. The installer is responsible to calculate & purchase the correct amount of material.







